FnB Operating System (IT Jaya Sdn. Bhd.)


Content:-

No.	Description	Pages
1.	How to make an order?	3-4
2.	How to edit item?	
	a) A customer who would like to add item.	5-6
	b) A customer who would like to add one more quantity of item.	6-7
	c) A customer who would like to cancel item.	8-10
3.	How to change table?	10-11
4.	How to split table?	12-14
5.	How to combine table?	15-16
6.	How to pay?	16-18

F n B Operating:-

1) How to make an order?












- 2) How to edit item?
- a) A customer who would like to add item. Eg: Teh O










b) A customers who would like to add one more quantity of item. Eg:Coffee

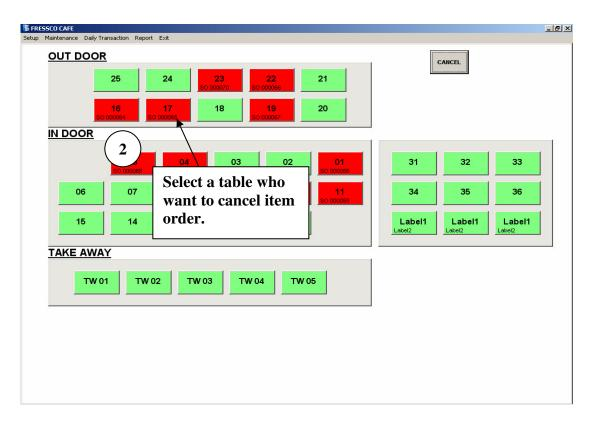




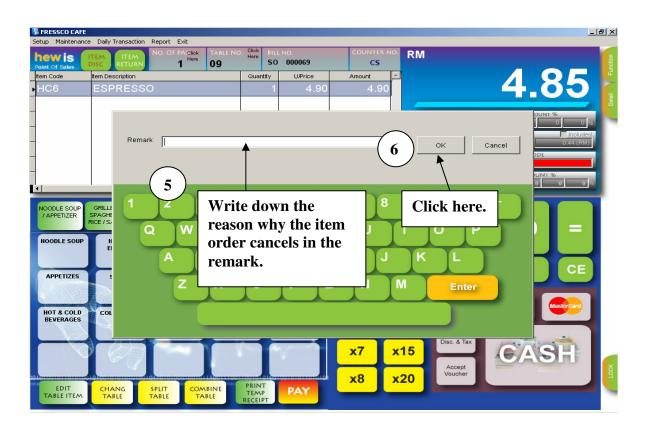



c) A customer who would like to cancel item.








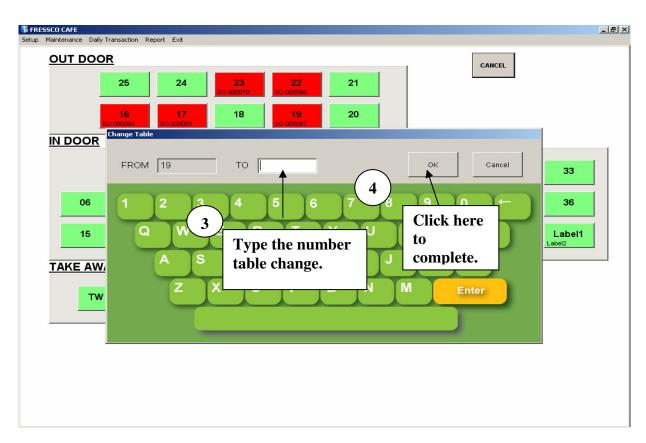




3) How to change table?






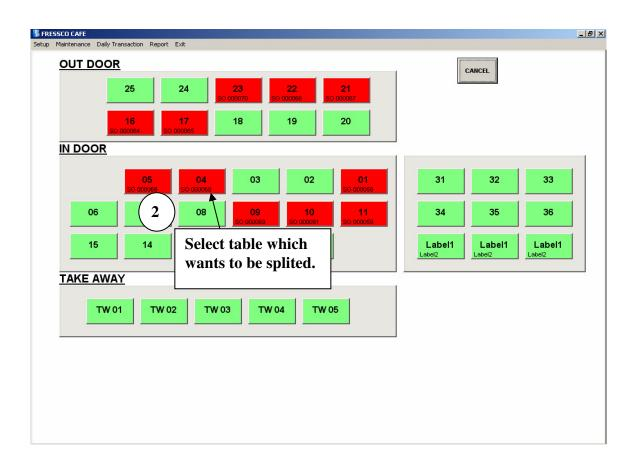


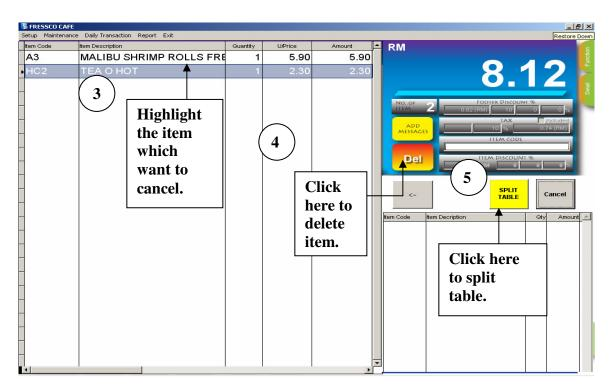
4) How to split table?

Eg:

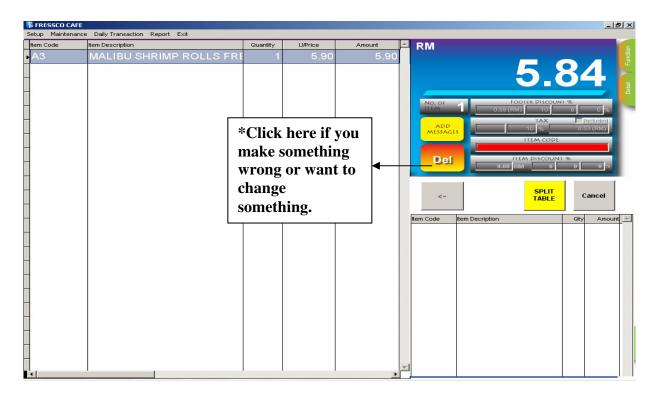
No.	Item Order	Quantity	
1.	Cold Salad Rolls	1	Remain at table
			10.
2.	Potato Wages	1	Remain at table
			10.
3.	The O	1	Remain at table
			10.
4.	Espresso	1	Split to table 02.

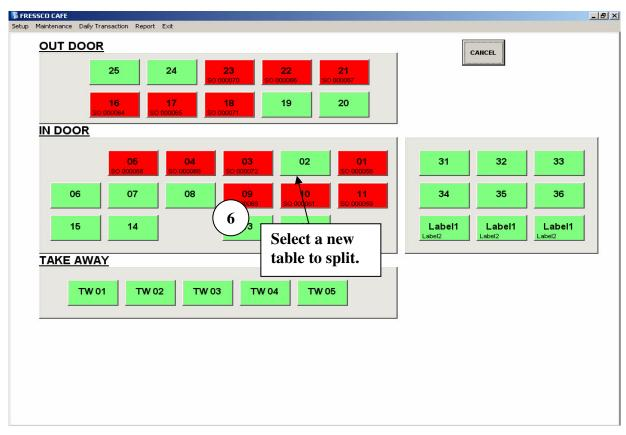







Remarks:



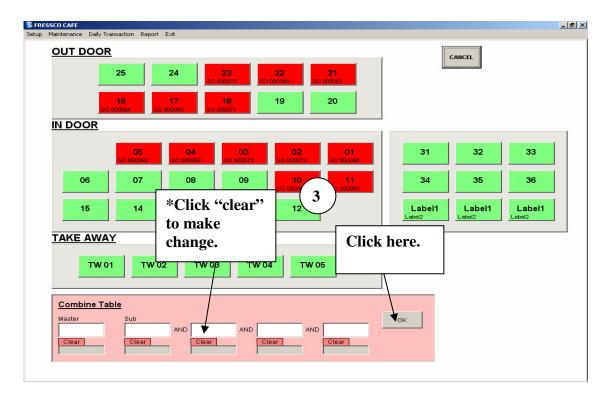


5) How to combine table?








Remarks:-




6) How to pay?









^{*} The above are the techniques how to use FnB System.